Early Momentum Key Performance Indicators (KPIs): New Metrics for the Voluntary Framework of Accountability

Green River College

The Voluntary Framework of Accountability (VFA) is building on the work of the American Association of Community Colleges Pathways Project (AACC Pathways) reform work to improve the value of the VFA to participating colleges. College-wide reforms, like AACC Pathways, are complex endeavors that take many years to implement fully. That means that colleges will not see expected improvements in student completion rates for several years after the implementation of such reforms. Colleges need indicators in the near-term that they

KPI Baseline Report for Green River College

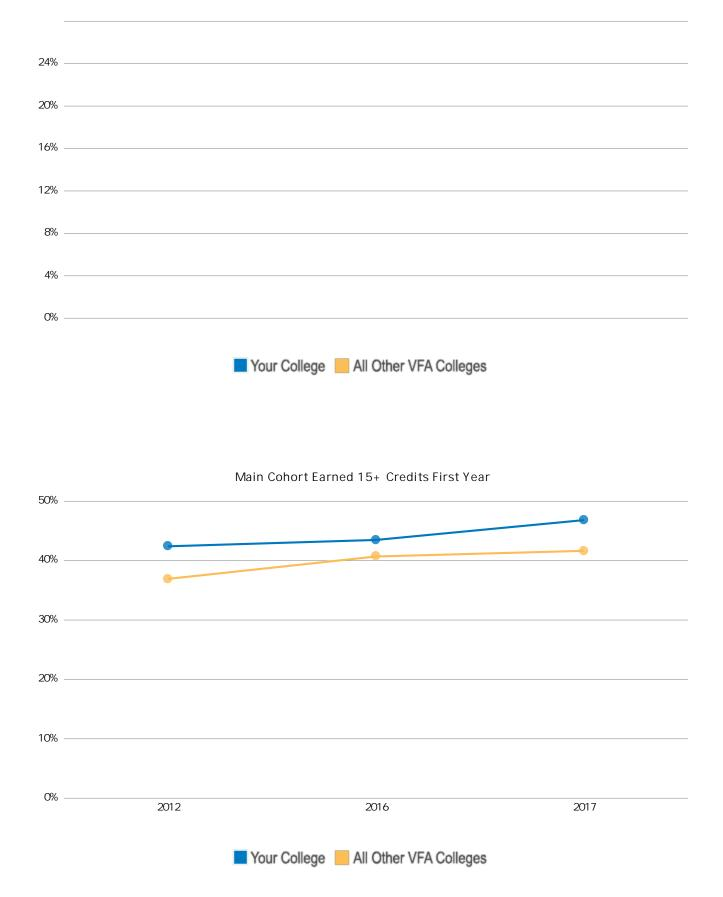
Demographics for Main Cohort in College Students

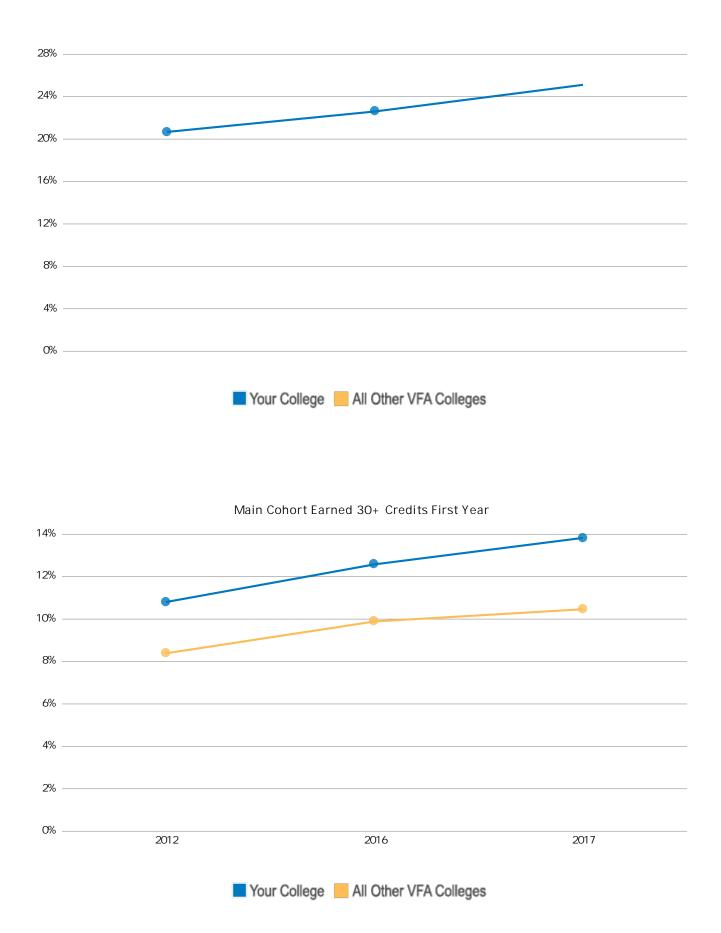
						, -
Black	7.LŁ	MM2	7.NŁ	MMÑ	0.NŁ	Œ7
Am. Indian / Alaskan	L.ÑŁ	MÓ	L.ÔŁ	0	M.LŁ	MN
Asian	7.LŁ	MM2	MÓ.NŁ	2M2	MÓ.ŒŁ	2LÑ
Hispanic	2.ÔŁ	ÓŒ	2.7Ł	ÔÓ	M.MŁ	MO
White	NÑ.LŁ	Œ2Ñ	ÔÑ.ÔŁ	7NÑ	ÔÑ.ŒŁ	7Ó2
Unknown	7.ŒŁ	M27	7.MŁ	MMM	Œ.ÑŁ	MÔO
HI / Pac. Isl.	M.MŁ	MÑ	M.LŁ	MO	L.7Ł	ML
2+ Races	MN.7Ł	2N2	MŒ.ÓŁ	ÓL2	MÑ.2Ł	27Ó

100.0% 1,497

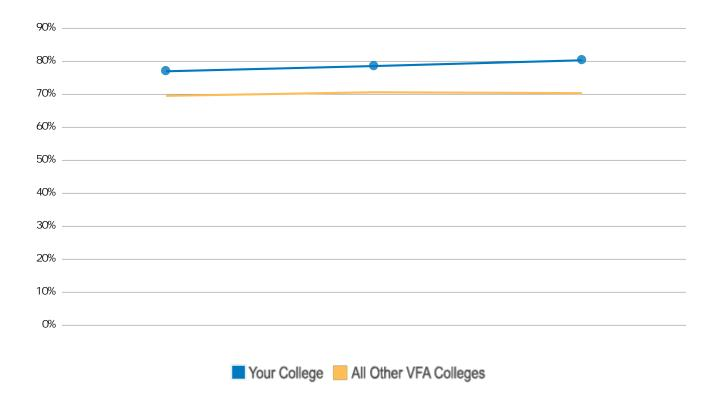
USIIØtime	0Ô.ÓŁ	MŮLÓL	MŮLÓL 00.ÓŁ MŮLÓŇ 0Ó.		0Ó.ÔŁ	ŒÔŒ
Pa ⁰ tøtime	ÓN.7Ł	N7M	ÓÓ.7Ł	N2Ñ	Ó0.0Ł	NÔÑ
	-					
ÖolleÒeŵeadP	Ó7.0Ł	0L2	ÔN.MŁ	7L0	N7.ÔŁ	ÑNŒ
QeRelopmental need in M	Ô2.ÓŁ	07Ñ	ÓÑ.2Ł	N΄	Ó2.NŁ	ÔÑO
QeRelopmental need in 2	MÔ.ÔŁ	2ÓM	Ñ.2Ł	M2Œ	N.ŒŁ	ÑŒ
QeRelopmental need in Ó	N.OŁ	ŒL	Ñ.NŁ	MÓÓ	Ô.2Ł	OÓ
-						
Þale	NM.LŁ	ÑМО	NM.ÔŁ	ÑLN	N2.ÑŁ	7ŒL
Uemale	ÔŒ.LŁ	7ÑÔ	ÔÑ.OŁ	70M	Ô7.LŁ	7LÔ
Unknown / Útheð	L.MŁ	М	Û/A	Û/A	L.2Ł	Ó
Awa ⁰ ded Pell	Ó0.ÔŁ	NÑÓ	ÓÓ.NŁ	N2Ô	ÓL.ŒŁ	ÔOÓ
Ûot Awa ⁽ ded Pell	0Ó.0Ł	MŮLMÑ	00.NŁ	MÜLÔ2	OŒ.MŁ	MŮLÓÔ

2LM2	ÔÑ.OŁ	77Ñ	2L.ŒŁ	ÓÓÔ	Ô2.ÔŁ	07Œ	2L.7Ł	ÓÓM	ML.ÑŁ	M7Ó	MÜOLM
2LMO	N2.2Ł	ÑMÑ	2N.0Ł	ÔLM	ÔÓ.NŁ	OÑM	22.0Ł	ÓNÔ	M2.0Ł	MŒ7	MÜNOO
2LM7	NÓ.ÓŁ	7΄	27.0Ł	ÔMÓ	ÔO.ÑŁ	7LM	2N.MŁ	Ó70	MÓ.ÑŁ	2L7	

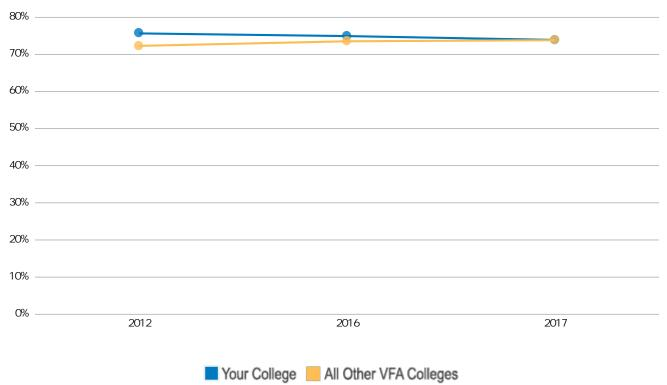




Your College All Other VFA Colleges
Your College 📒 All Other VFA Colleges

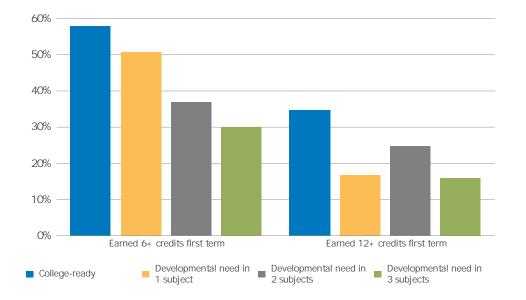


Main Cohort Credit Success Rate

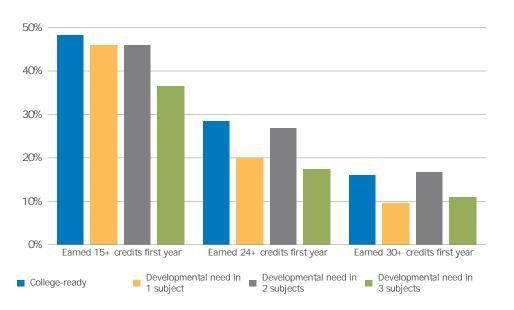


KPI Baseline Report for Green River College

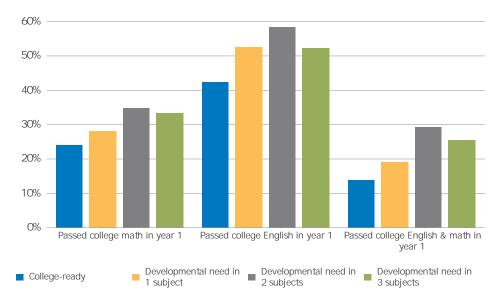
College Readiness Status Disaggregation - Fall 2017 Main Cohort First Term Credit Success Rate by College Readiness



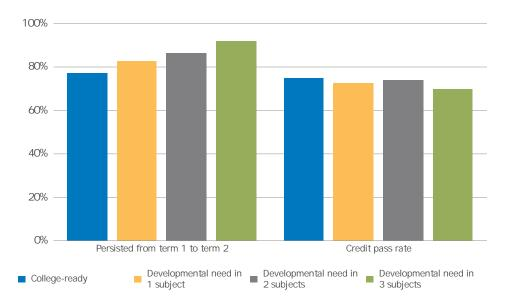
Year 1 Credit Success Rate by College Readiness Status



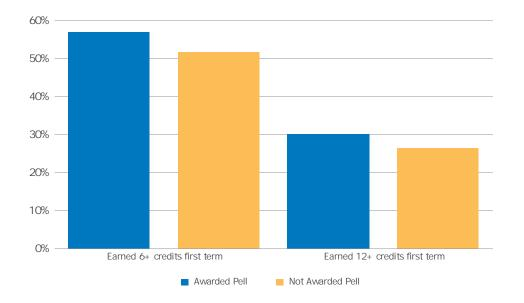
College Course Success Rate by College Readiness Status



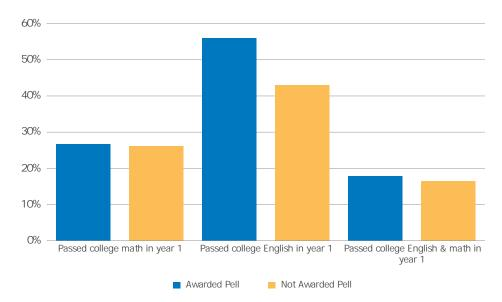
Retention and Credit Success Rate by College Readiness Status



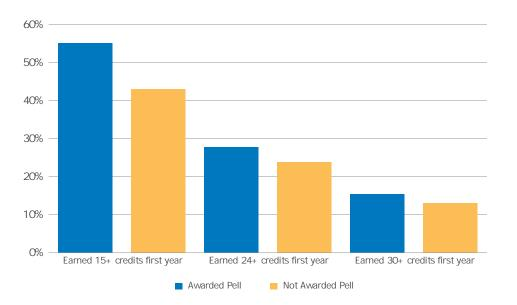
Pell Status Disaggregation - Fall 2017 Main Cohort First Term Credit Success Rate by Pell Status



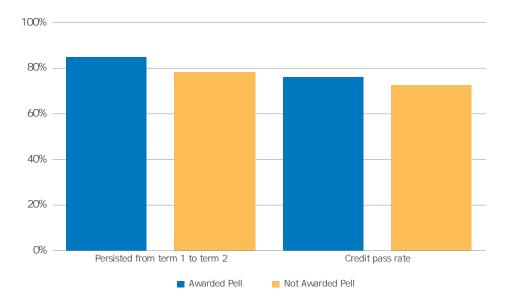
College Course Success Rate by Pell Status



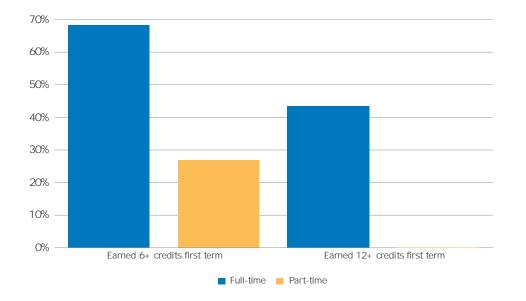
Year 1 Credit Success Rate by Pell Status



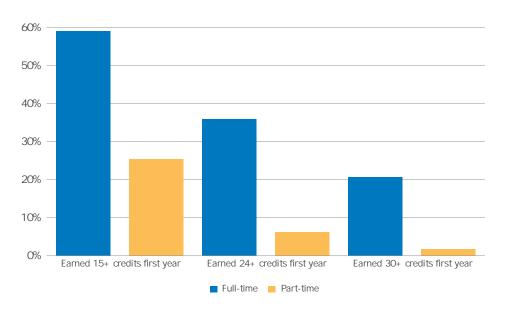
Retention and Credit Success Rate by Pell Status



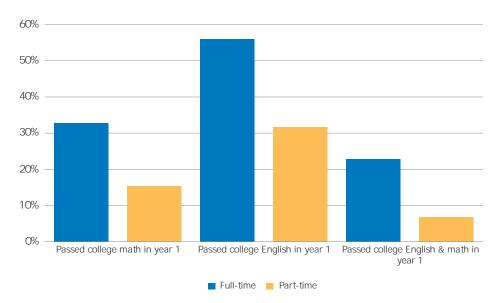
First-term Attendance Status Disaggregation - Fall 2017 Main Cohort First Term Credit Success Rate by First-term Attendance Status



Year 1 Credit Success Rate by First-term Attendance Status



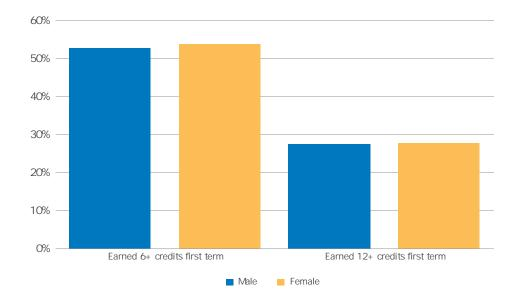
College Course Success Rate by First-term Attendance Status



Retention and Credit Success Rate by First-term Attendance Status

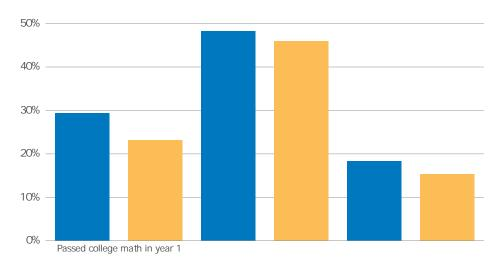
Gender DimT« rÛ T°G Qaa a GQa

First Term Credit Success Rate by Gender

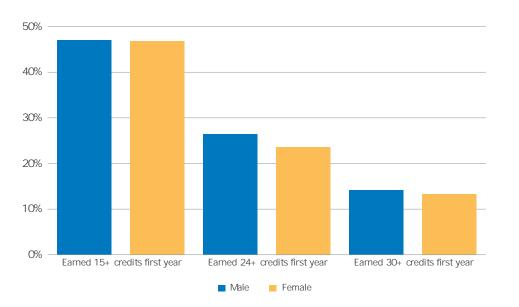


College Course Success Rate by Gender

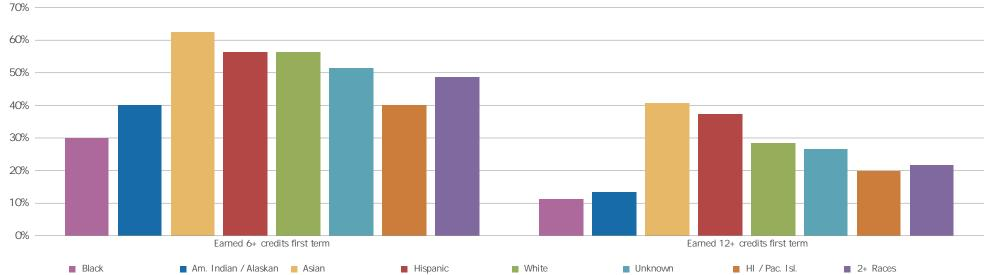
а



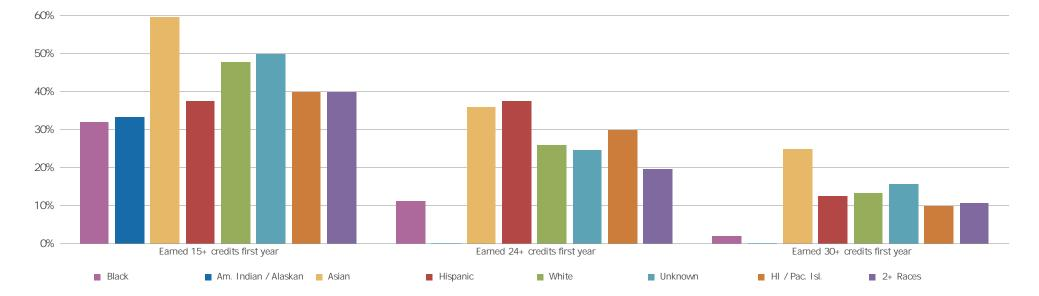
Year 1 Credit Success Rate by Gender



Retention and Credit Success Rate by Gender



Race/Ethnicity Disaggregation - Fall 2017 Main Cohort Year 1 Credit Success Rate by Race/Ethnicity



Retention and Credit Success Rate by Race/Ethnicity

KPI Baseline Report for Green River College

Definitions

Cohort	Definition
	All students who entered the institution for the first time post high school completion and are enrolled in credit or developmental education classes in the fall term. Includes the following: Full-time and part-time enrollment, degree and and