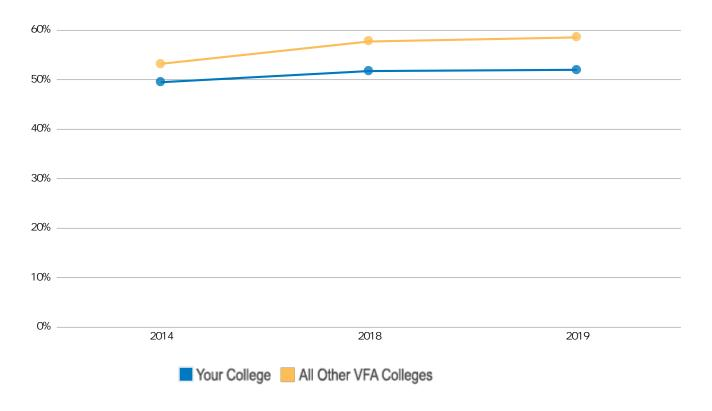


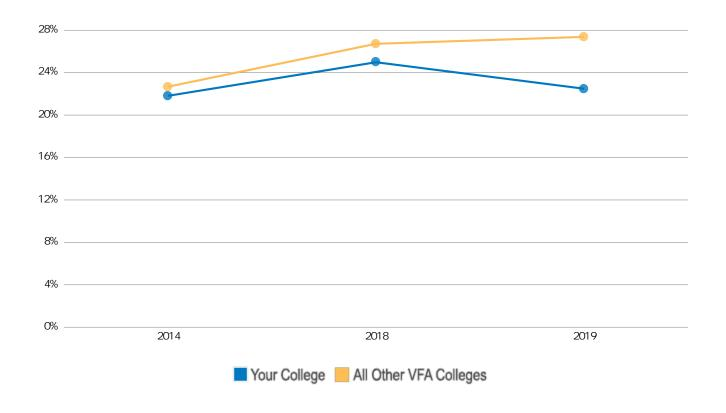
Demographics for Main Cohort in College Students

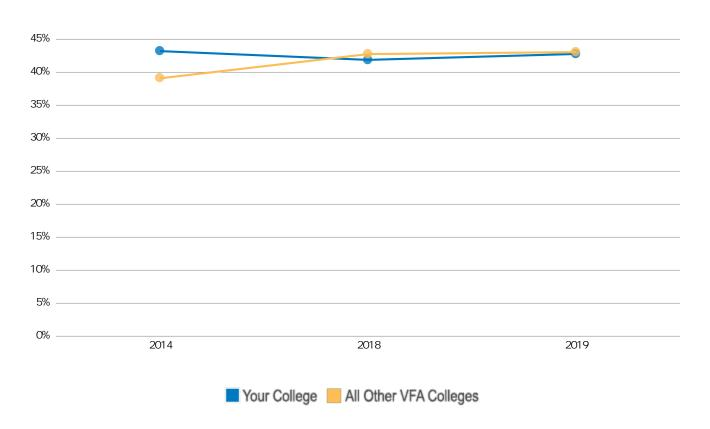
Black	6.9%	97	9.0%	141	8.3%	124
Am. Indian / Alaskan	0.9%	13	1.3%	21	1.2%	18
Asian	7.7%	107	9.9%	156	12.7%	189
Hispanic	2.6%	36	1.6%	25	2.7%	41
White	54.5%	762	45.6%	715	43.8%	654
Unknown	8.7%	121	11.6%	182	9.6%	143
HI / Pac. Isl.	1.2%	17				

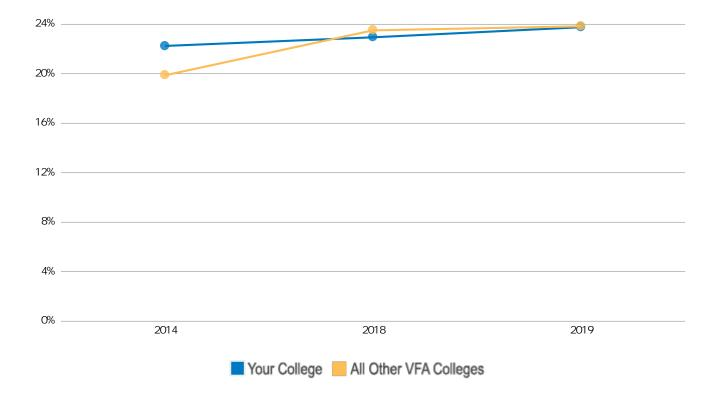
2+ Races

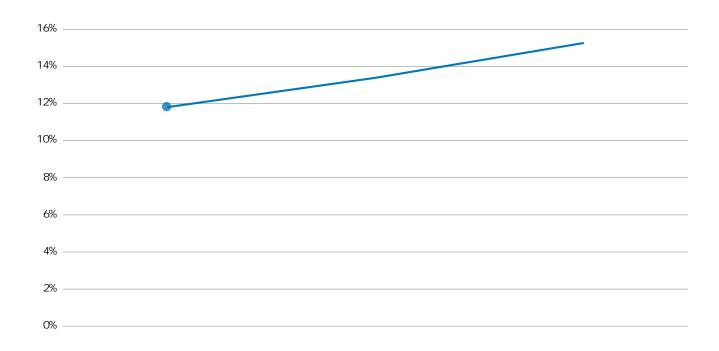
Cohort Year	Earned credits terr	first	Earned credits tern	first	Earned credits yea	first	Earned credits yea	first	Earned credits yea	s first	Total main cohort students
2014	49.5%	692	21.8%	305	43.2%	604	22.2%	311	11.8%	165	1,398
2018	51.8%	812	25.0%	392	41.9%	657	22.9%	360	13.4%	210	1,569
2019	52.0%	777	22.5%	336	42.8%	639	23.8%	355	15.3%	228	1,494



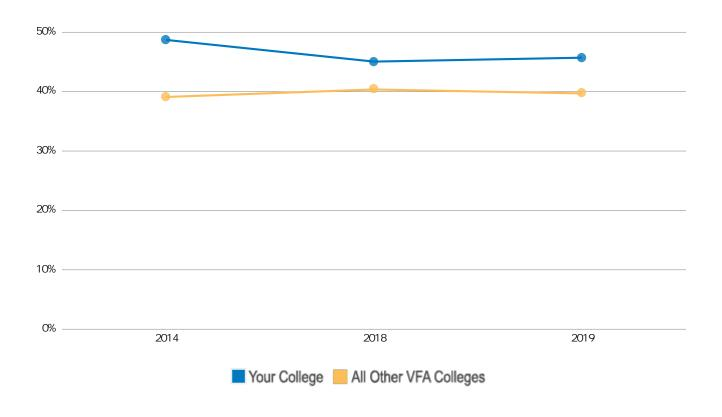


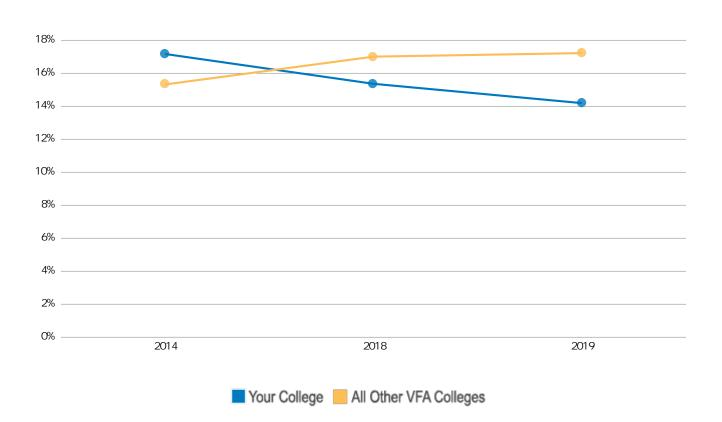






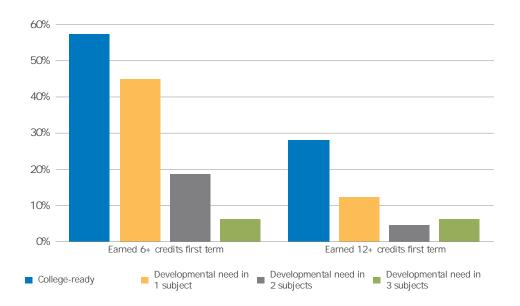
2014	25.7%	359	48.7%	681	17.2%	240	77.0%	1,076	25,436	19,657	77.3%
2014	25.1 /0	339	40.7 /0	001	17.2/0	240	11.076	1,070	25,450	19,037	11.570
2018	23.8%	373	45.1%	707	15.4%	241	75.0%	1,176	30,250	21,862	72.3%
2019	23.6%	353	45.7%	683	14.2%	212	79.2%	1,183	29,080	21,179	72.8%



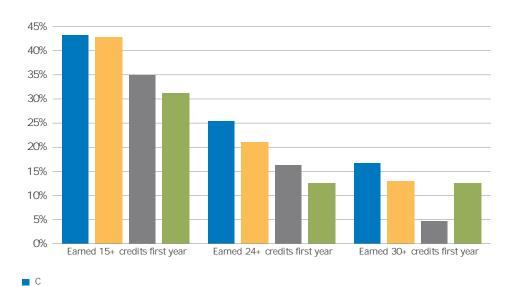




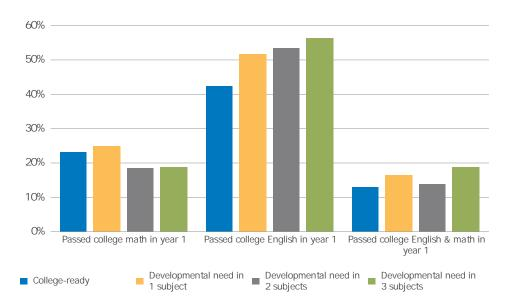
First Term Credit Success Rate by College Readiness



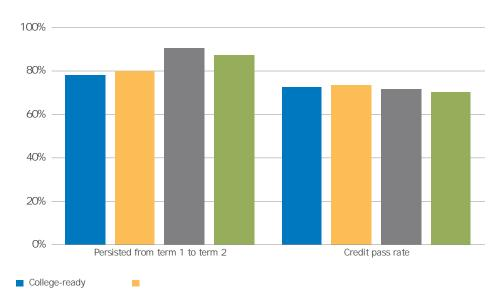
Year 1 Credit Success Rate by College Readiness Status



College Course Success Rate by College Readiness Status



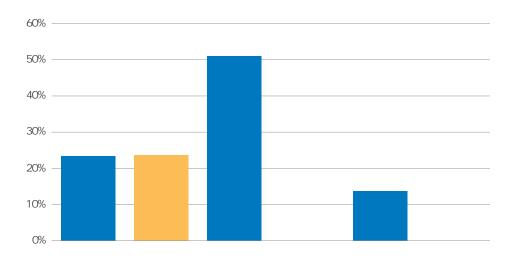
Retention and Credit Success Rate by College Readiness Status



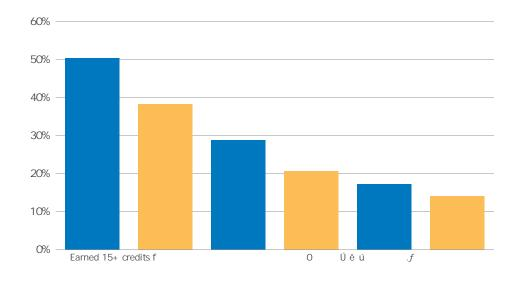
First Term Credit Success Rate by Pell Status



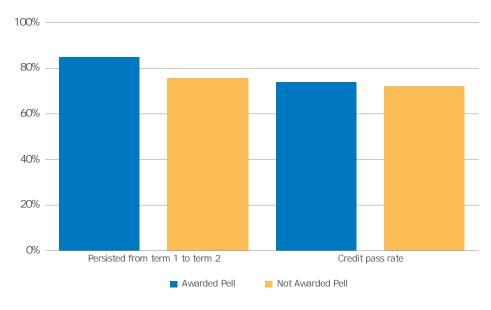
College Course Success Rate by Pell Status



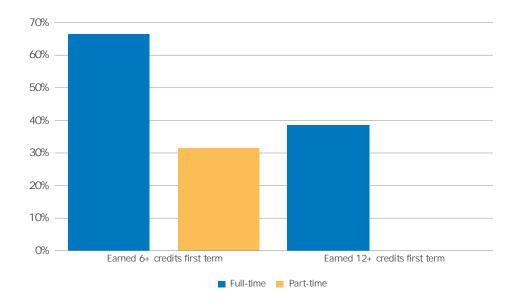
Year 1 Credit Success Rate by Pell Status



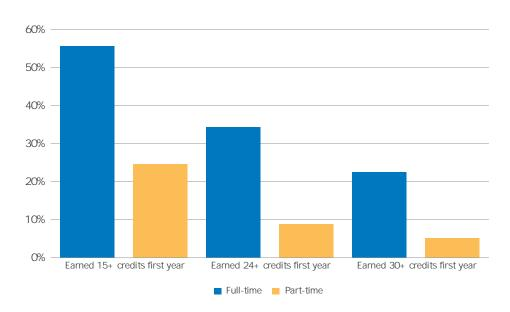
Retention and Credit Success Rate by Pell Status



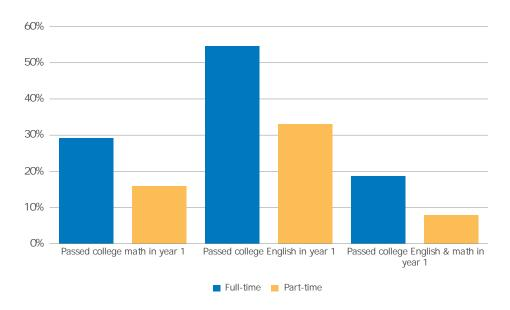
First Term Credit Success Rate by First-term Attendance Status



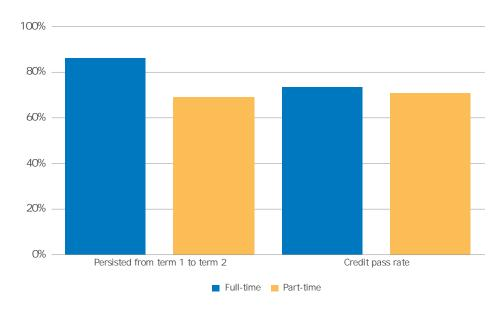
Year 1 Credit Success Rate by First-term Attendance Status



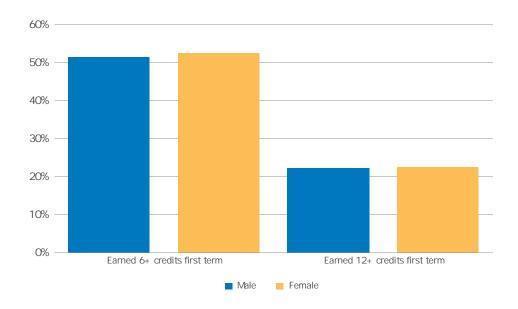
College Course Success Rate by First-term Attendance Status



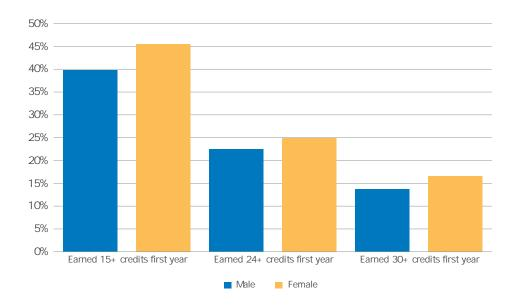
Retention and Credit Success Rate by First-term Attendance Status



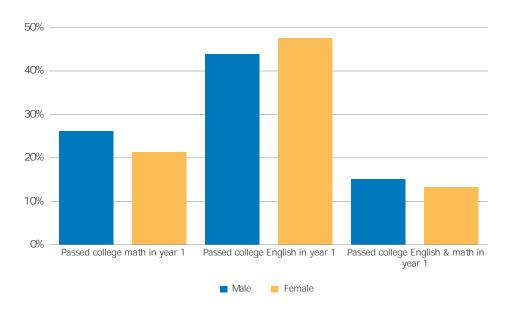
First Term Credit Success Rate by Gender



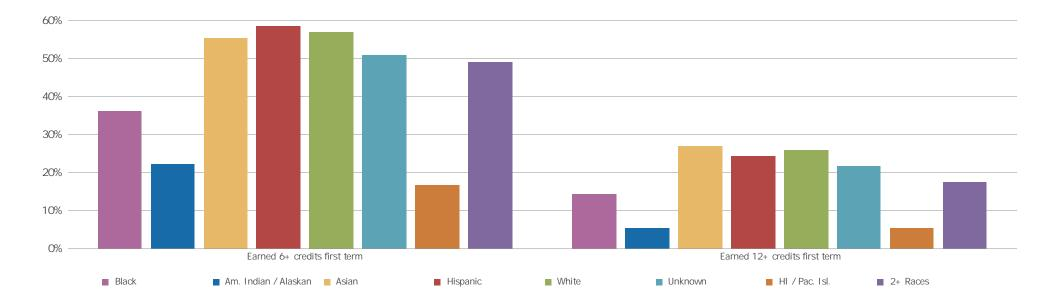
Year 1 Credit Success Rate by Gender




College Course Success Rate by Gender



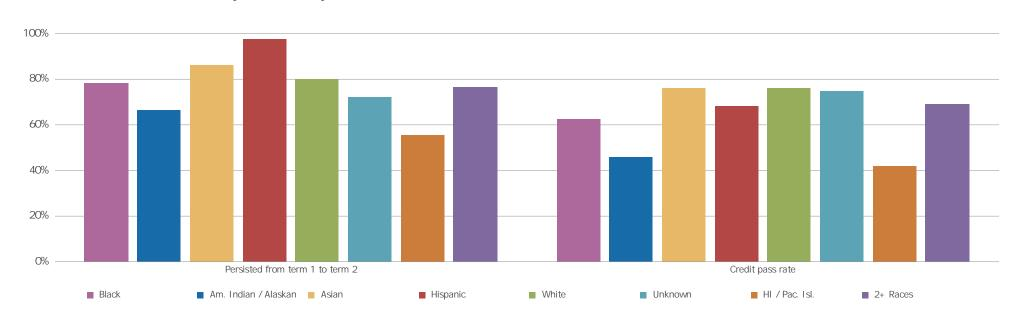
Retention and Credit Success Rate by Gender



Year 1 Credit Success Rate by Race/Ethnicity



Retention and Credit Success Rate by Race/Ethnicity



Definitions

Cohort	Definition
	All students who entered the institution for the first time post high school completion and are enrolled in credit or developmental education classes in the fall term. Includes the following: Full-time and part-time enrollment, degree and 2 and